











## **COPA DE ESPAÑA DE VELOCIDAD 2023**

**22-23 ABRIL2023** Laps: 10

Circuit Ricardo Tormo

Length: 4005 metros Results Carrera SSP 300

Pos.	N.	Rider	Team	Motorcycle	Nat.	Laps	Time	Best Lap	iL	Gap	Interval	Speed	Pt.	Cat.
1	44	COVARRUBIAS, Adrian	PM MOTORSPORT	KAWASAKI	ESP	10	18:15,120	01:48,404	7			131,66	25	SS
2	76	DIAS, Gonçalo	VRC TEAM	YAMAHA	POR	10	18:15,828	01:48,301	7	00:00,708	00:00,708	131,57	20	SS
3	43	MARTINEZ, Hodei	TCM MOTORSPORT	KAWASAKI	ESP	10	18:20,038	01:48,884	4	00:04,918	00:04,210	131,07	16	SS
4	80	RENDE, Cameron	MOTAP RACING TEAM	KAWASAKI	AUS	10	18:20,999	01:48,700	5	00:05,879	00:00,961	130,95	13	SS
5	31	FERNANDEZ, Roberto	I+DENT JUNIOR RACING	YAMAHA	ESP	10	18:21,003	01:48,211	5	00:05,883	00:00,004	130,95	11	SS
6	34	GARCIA, Erik		KAWASAKI	ESP	10	18:25,537	01:48,903	4	00:10,417	00:04,534	130,42	10	SS
7	41	COBOS, Oliver	COBOS COMPETICION	KAWASAKI	ESP	10	18:32,197	01:49,362	3	00:17,077	00:06,660	129,64	9	SS
8	20	MOHEDANO, Lucas	TCM MOTORSPORT	KAWASAKI	ESP	10	18:38,395	01:50,411	10	00:23,275	00:06,198	128,92	8	SS
9	13	CEBRIAN, Jeronimo	MDR COMPETICIÓN	YAMAHA	ESP	10	18:38,423	01:50,248	5	00:23,303	00:00,028	128,91	7	SS
10	21	BLAZQUEZ, Roberto		KAWASAKI	ESP	10	18:56,484	01:51,762	2	00:41,364	00:18,061	126,86	6	SS
11	73	VAZQUEZ, Yeray		KAWASAKI	ESP	10	19:11,727	01:53,613	3	00:56,607	00:15,243	125,19	5	SS
12	99	SANCHEZ, Josue		YAMAHA	ESP	10	19:13,267	01:53,846	10	00:58,147	00:01,540	125,02	4	SS
13	14	DE LA IGLESIA , Sergio	MOTO CLUBE REBORDELO	YAMAHA	FCM	10	19:15,852	01:53,855	4	01:00,732	00:02,585	124,74	3	SS
14	23	MONTERO, Ruben	MOTO CLUB C.R. RACIN	YAMAHA	FCM	10	19:16,153	01:54,412	5	01:01,033	00:00,301	124,71	2	SS
15	11	SARRIAS, Kylian		KAWASAKI	ESP	10	19:22,207	01:53,947	10	01:07,087	00:06,054	124,06	1	SS
16	57	NAVARRETE, Raul	MOTORLAND ARAGON C.D	YAMAHA	FCM	10	19:22,738	01:54,457	9	01:07,618	00:00,531	124		SS
17	64	MARCO, Nabil	CLUB ESPORTIU GUAJA	YAMAHA	FCM	10	19:26,093	01:55,300	4	01:10,973	00:03,355	123,64		SS
		NO CLASIFICADOS												
	2	RIVERA, Natalia	I+DENT JUNIOR RACING	YAMAHA	ESP	7	13:43,005	01:49,020	3	-3 Lap	-3 Lap	122,63		SS
	92	AZNAR, Joel	ILUSION RACING	KAWASAKI	ESP	7	13:47,450	01:49,042	5	-3 Lap	00:04,445	121,97		SS
	39	RISUEÑO, Juan Francisc	RISUEñO RACING	KAWASAKI	ESP	5	09:14,165	01:48,850	4	-5 Lap	-2 Lap	130,09		SS
	77	GOMEZ, Mauro	TEAM UREKA MAXIGASS	KAWASAKI	ESP	3	05:38,250	01:49,956	2	-7 Lap	-2 Lap	127,88		SS

Best Lap: Rider 31 - FERNANDEZ, Roberto - Time: 01:48,211 at 133,24 Km/h

Circuit Ricardo Tormo	Final Official	Provisional Official	Length:	4005	Hour: 15:10:00					
JURY:	C.of the Course:	C.of the Course:			C.Timekeeper:					
Hour:	Hour:	23/04/2023	Hour:	15:35:07						



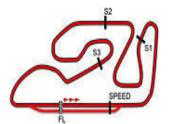






















22-23 ABRIL2023

Circuit Ricardo Tormo

## COPA DE ESPAÑA DE VELOCIDAD 2023

### **ANALYSIS / SECTORS Carrera SSP 300**

		(10)			ANALYS	SIS / SEC	CTORS	Carrera	SSF	300							
		RIVERA	A, Natalia		I+DEN	IT JUNIOR I	RACING		4	4 01:5	1,721	00:26,257	00:28,743	00:25,442	00:31,279	168,75	15:20:45
	2	ESP			P.Vma	ax: 6	T. Ideal: 01	:48,488	Ę	5 01:5	0,497	•	00:28,571	•			15:22:35
Lap	Time		Sector 1	Sector 2	Sector 3		V.Max	Hour	6	6 01:5	1,024	•	00:28,819			172,80	15:24:26
	FIRS				00:25,060			15:15:07		7 01:5		•	00:28,786			170,53	15:26:17
	01:50				00:25,103		,	15:16:57		8 01:5		•	00:28,796			170,08	15:28:09
	01:49				00:24,855		•	15:18:46	(	9 01:5	0,880	•	00:28,759			168,31	15:29:59
	01:49				00:24,647			15:20:36	10	01:5	0,411	00:26,104	00:28,610	00:25,349	00:30,348	169,19	15:31:50
	01:49	•			00:25,018		-	15:22:25		24	BLAZ	QUEZ, Rober	to				
	01:50	•			00:25,021		-	15:24:16		21	ESP			P.Vma	ax: 13	T. Ideal: 01	:51,240
	PIT	,			00:24,887	•	-	15:26:54	La	p Time	e	Sector 1	Sector 2	Sector 3	Sector 4	V.Max	Hour
		SARRIA	AS, Kylian		,,,,		-,		•	1 FIRS	ST LAP	00:33,516	00:29,452	00:25,430	00:31,205	140,26	15:15:11
1	1	ESP	io, riyilali		P.Vma	av: 16	T. Ideal: 01	-53 334	2	2 <b>01:5</b>	1,762	00:26,615	00:29,151	00:25,284	00:30,712	166,15	15:17:03
Lan	Time	20.	Sector 1	Sector 2	Sector 3		V.Max	Hour	3	3 01:5	1,795	00:26,255	00:28,989	00:25,418	00:31,133	172,80	15:18:55
		TLAD							4	4 01:5	2,658	00:26,686	00:29,399	00:25,517	00:31,056	166,15	15:20:47
	FIRS		,	,	00:26,649		,	15:15:16	Ę	5 01:5	2,949	00:26,726	00:29,109	00:25,594	00:31,520	166,15	15:22:40
	01:56				00:26,704			15:17:12	6	6 01:5	3,681	00:27,068	00:29,251	00:25,829	00:31,533	166,15	15:24:34
	01:55				00:26,192		-	15:19:07	7	7 01:5	3,071	00:26,756	00:29,308	00:25,572	00:31,435	163,64	15:26:27
	01:54 01:54				00:25,982 00:26,083		-	15:21:02 15:22:57	8	8 01:5	3,533	00:26,813	00:29,199	00:25,934	00:31,587	162,81	15:28:20
	01:55		,		00:26,063	,	•	15:24:52		9 01:5		00:26,967	00:29,139	00:25,668	00:31,425	162,00	15:30:14
	01:56	•	,	,	00:26,458		-	15:24:52	10	01:5	4,233	00:27,083	00:29,384	00:26,188	00:31,578	158,44	15:32:08
	01:55				00:26,113		-	15:28:45		22	MONT	ERO, Ruben		MOTO	CLUB C.R	. RACIN	
	01:55				00:25,852		-	15:30:40		23	FCM			P.Vma	ax: 21	T. Ideal: 01	:53,870
	01:53	•	,	,	00:26,112			15:32:34	La	p Time	e	Sector 1	Sector 2	Sector 3	Sector 4	V.Max	Hour
	77700					COMPETICI		10.02.01	_	•	ST LAP	00:34 477	00:29,639	00:25 934	00:32 408	131,44	15:15:14
1	3	ESP	AN, Jeronim	10				.50.001		2 01:5		•	00:29,727				15:17:10
	<b>—</b> —	ESF	0	0	P.Vma		T. Ideal: 01			3 01:5		•	00:29,412			162,81	
	Time		Sector 1		Sector 3		V.Max	Hour		4 01:5		•	00:29,560			161,19	15:20:59
	FIRST				00:25,480		139,66	15:15:11		5 <b>01:5</b>			00:29,235			157,28	15:22:54
	01:51				00:25,309	•	-	15:17:02	6	6 01:5	4,586	00:26,893	00:29,562	00:26,069	00:32,062	163,22	15:24:48
	01:50				00:25,274		•	15:18:53	7	7 01:5	5,071	00:26,843	00:29,622	00:26,219	00:32,387	160,00	15:26:43
	01:50				00:25,165		-	15:20:44	8	8 01:5	4,798	00:26,947	00:29,340	00:26,080	00:32,431	156,52	15:28:38
	01:50				00:24,869		-	15:22:35	(	9 01:5	4,416	00:27,049	00:29,451	00:25,915	00:32,001	154,65	15:30:32
	01:50 01:50				00:25,033 00:25,083		-	15:24:25 15:26:16	10	01:5	5,161	00:27,215	00:30,154	00:25,871	00:31,921	158,44	15:32:28
	01:51				00:25,083		-	15:28:07		<u> </u>	FERN	ANDEZ, Robe	erto	I+DEN	IT JUNIOR	RACING	
	01:51	•			00:25,266		-	15:29:59		31	ESP			P.Vma	ax: 1	T. Ideal: 01	:47,844
	01:51		,		00:25,320	,		15:31:50	La	p Time	e e	Sector 1	Sector 2	Sector 3	Sector 4	V.Max	Hour
T	01.01	·				CLUBE RE			_	•	ST LAP		00:28,595			138,76	15:15:08
1	4	FCM	IGLESIA , S	ergio						2 01:5			00:28,904			180,00	15:16:58
	T'	FCIVI	0	0	P.Vma		T. Ideal: 01			3 01:4	,	•	00:28,282	,	,	182,54	15:18:48
•	Time				Sector 3			Hour	,	4 01:5			00:29,819			•	15:20:38
	FIRS				00:26,007					5 <b>01:4</b>		,	00:28,209	,	,		15:22:26
	01:54				00:26,065			15:17:09		6 01:4			00:28,549				15:24:16
	01:54		,		00:26,124	,		15:19:04		7 01:4			00:28,554				15:26:06
	01:53				00:25,798			15:20:58		8 01:4		00:25,783	00:28,120	00:24,708	00:29,949	174,66	15:27:54
	01:55				00:25,730		-	15:22:53		9 01:4			00:28,109				15:29:43
	01:54				00:25,918			15:24:48		01:4		00:25,830	00:28,713	00:24,821	00:30,168		15:31:32
	01:54				00:25,901			15:26:42			_	IA, Erik					
	01:54				00:25,896		,	15:28:36		34	ESP	,		P.Vma	ax: 5	T. Ideal: 01	·48 586
	01:55 01:55				00:26,002 00:25,965			15:30:32 15:32:27	la	p Time		Sector 1	Sector 2			V.Max	Hour
10	01.00							10.02.21		•	ST LAP		00:28,638		_	_	15:15:08
	20		OANO, Luca	S		MOTORSPO		=0.055		2 01:4			00:28,567				15:16:57
		ESP			P.Vma		T. Ideal: 01			3 01:4			00:28,370				15:18:47
	Time				Sector 3		V.Max	Hour			8,903	,	00:28,375	,	,		15:20:36
	FIRS				00:25,668			15:15:11		5 01:4			00:28,159				15:22:25
	01:50				00:25,381			15:17:02		6 01:4			00:28,515				15:24:15
3	01:50	,834	00:26,130	00:28,766	00:25,399	00:30,539	170,08	15:18:53		7 01:5		•	00:28,211				15:26:06
											.,	55.25, 110	J J J , _ 1 1	55.25,250	30.01,001	,	



























Circuit Ricardo Tormo

22-23 ABRIL2023

## COPA DE ESPAÑA DE VELOCIDAD 2023

### **ANALYSIS / SECTORS Carrera SSP 300**

	13,40			ANALYS	SIS / SEC	CTORS	Carrera	SSP 300							
8	01:49,762	00:25,850	00:28,345	00:25,062	00:30,505	175,14	15:27:56	3 01:5	5,138 00:	:27,111	00:30,184	00:25,905	00:31,938	160,40	15:19:08
9	01:50,322	00:26,017	00:28,539	00:25,196	00:30,570	172,34	15:29:46	4 01:54	4,563 00:	:27,399	00:29,654	00:25,742	00:31,768	159,61	15:21:02
10	01:50,621	00:26,245	00:28,595	00:25,293	00:30,488	170,53	15:31:37	5 01:5	5,034 <b>00</b> .	:26,921	00:30,080	00:25,946	00:32,087	160,40	15:22:58
	RISUE	ÑO, Juan Fr	ancisco	RISUE	ñO RACINO	3		6 01:50	6,086 00:	:27,055	00:29,927	00:25,904	00:33,200	156,90	15:24:54
3	9 ESP	,		P.Vma		- T. Ideal: 01	·48 346	7 01:5	5,700 00:	:27,002	00:29,631	00:26,027	00:33,040	155,02	15:26:49
Lan		Sootor 1	Sector 2			V.Max	Hour	8 01:5	5,484 00:	:26,963	00:30,058	00:26,017	00:32,446	155,77	15:28:45
	Time							9 01:5	<b>4,457</b> 00:	:27,106	00:29,620	00:25,826	00:31,905	156,52	15:30:39
	FIRST LAP		00:28,998			,	15:15:09	10 01:54	4,905 00:	:27,520	00:29,399	00:26,011	00:31,975	153,55	15:32:34
	01:49,394		00:28,287				15:16:58		MARCO, Na	abil		CLUB	ESPORTIU	GUAJA	
	01:48,953		00:28,145				15:18:47	64	FCM			P.Vma		T. Ideal: 01	1.54 610
	01:48,850		00:28,649	•	•		15:20:36	Lon Time	J	ctor 1	Santar 2		Sector 4	V.Max	Hour
5	01:49,414	00:25,956	00:28,423	00:25,085	00:29,950	1/7,53	15:22:26	Lap Time			Sector 2	Sector 3			
4	1	S, Oliver		COBC	S COMPET	ICION				,		00:26,626	,	133,88	15:15:16
4	ESP			P.Vma	ax: 9	T. Ideal: 01	:49,140	2 01:50		-		00:26,513		158,44	15:17:12
Lap	Time	Sector 1	Sector 2	Sector 3	Sector 4	V.Max	Hour	3 01:5		-		00:26,339		157,66	15:19:08
1	FIRST LAP	00:33,241	00:28,913	00:25.150	00:30.461	137,00	15:15:09		•	-		00:26,181		165,31	15:21:03
	01:49,936	,	00:28,493	,		,	15:16:59	5 01:5		-		00:26,111		158,82	15:22:59
	01:49,362		00:28,355				15:18:48	6 01:5		-		00:26,305		,	15:24:55
	01:49,874		00:28,544				15:20:38	7 01:5	•	-		00:26,249		157,66	15:26:50
	01:49,511	,	00:28,343	,			15:22:28	8 01:5				00:26,226		153,92	15:28:46
	01:50,433		00:28,612	•			15:24:18	9 01:5				00:26,267		157,66	15:30:41
	01:50,609		00:28,719				15:26:09	10 01:50	6,383 00:	:27,262	00:29,878	00:26,535	00:32,708	154,65	15:32:38
	01:51,101		00:28,695				15:28:00	70	VAZQUEZ,	Yeray					
	01:51,392	,	00:28,836	,		,	15:29:51	73	ESP			P.Vma	ax: 15	T. Ideal: 01	1:53,074
	01:52,214		00:28,831				15:31:44	Lap Time	Se	ctor 1	Sector 2	Sector 3	Sector 4	V.Max	Hour
			00.20,001		MOTORSPO		10.01.11	1 FIRS		34 533	00:29 633	00:26,344	00:32 023	142,73	15:15:14
4	2	NEZ, Hodei					40.404	2 01:54				00:26,122		169,63	15:17:09
	ESP			P.Vma		T. Ideal: 01				-		00:25,862		169,19	15:19:02
Lap	Time	Sector 1		Sector 3		V.Max	Hour	4 01:54				00:25,815		167,01	15:20:57
1	FIRST LAP	00:33,213	00:28,529	00:24,911	00:30,109	138,17	15:15:08	5 01:5				00:25,981		167,88	15:22:53
2	01:49,741	00:25,861	00:28,340	00:25,123	00:30,417	176,57	15:16:58	6 01:54				00:26,062		171,88	15:24:47
3	01:49,005	00:25,888	00:28,186	00:24,917	00:30,014	177,05	15:18:47	7 01:54		-		00:26,761		167,01	15:26:42
4	01:48,884	00:25,892	00:28,690	00:24,574	00:29,728	178,51	15:20:36	8 01:5			,	00:25,964		167,88	15:28:35
5	01:49,188	00:25,826	00:28,068	00:25,058	00:30,236	179,01	15:22:25	9 01:5		-		00:25,694		165,31	15:30:29
6	01:49,423	00:25,959	00:28,322	00:24,923	00:30,219	173,73	15:24:14	10 01:54		-		00:26,251		164,89	15:32:23
7	01:49,142	00:25,890	00:28,055	00:25,011	00:30,186	167,88	15:26:04	10 01.0	1	•	00.20,200			104,00	10.02.20
8	01:49,048	00:25,824	00:28,118	00:24,892	00:30,214	168,75	15:27:53	76	DIAS, Gonç	alo		VRC T			
9	01:49,170	00:25,960	00:28,087	00:24,916	00:30,207	166,58	15:29:42		POR			P.Vma		T. Ideal: 01	,
10	01:49,675	00:26,025	00:28,283	00:24,964	00:30,403	167,44	15:31:31	Lap Time	e Se	ctor 1	Sector 2	Sector 3	Sector 4	V.Max	Hour
	COVA	RRUBIAS, A	drian	PM M	OTORSPOR	RT		1 FIRS	ST LAP 00:	:31,492	00:28,658	00:24,761	00:30,134	138,46	15:15:06
4	4 ESP			P.Vma	ax: 10	T. Ideal: 01	:48.132	2 01:49	9,240 00:	:25,753	00:28,198	00:24,764	00:30,525	175,61	15:16:56
Lan	Time	Sector 1	Sector 2			V.Max	Hour	3 01:49	9,230 00:	:26,275	00:28,282	00:24,493	00:30,180	168,31	15:18:45
	FIRST LAP	_	00:28,379	_			15:15:06	4 01:48		:25,783	00:28,033	00:24,650	00:30,513		15:20:34
	01:49,574		00:28,113					5 01:49	9,276 00:	:26,219	00:28,060	00:24,851	00:30,146	171,43	15:22:23
	01:49,035		00:27,920				15:16:56 15:18:45	6 01:48				00:24,874		174,66	15:24:12
						,		7 <b>01:4</b>	<b>8,301</b> 00:	:25,701	00:28,074	00:24,605	00:29,921	175,14	15:26:00
	01:49,294		00:27,924				15:20:34	8 01:48	8,725 00:	:25,653	00:28,028	00:24,723	00:30,321		15:27:49
	01:48,724		00:28,146				15:22:23	9 01:48	8,998 00:	:25,788	00:28,158	00:24,846	00:30,206	171,43	15:29:38
	01:48,836		00:28,073				15:24:12	10 01:49	9,290 00:	:26,428	00:28,015	00:24,656	00:30,191	166,15	15:31:27
	01:48,404	,	00:27,839	,	,		15:26:00		GOMEZ, Ma	auro		TEAM	UREKA MA	XIGASS	
	01:49,002		00:28,032				15:27:49	77	ESP			P.Vma		T. Ideal: 01	1:49.730
	01:48,944 01:48,590		00:28,034				15:29:38	Lap Time	J	ctor 1	Sector 2	Sector 3		V.Max	Hour
10			00:27,756				15:31:27						00:30,492		
5	/	RRETE, Raul			RLAND AR										15:15:10 15:17:00
J	fCM			P.Vma		T. Ideal: 01	:53,830	2 <b>01:4</b> 3 01:50					00:30,500		
					0	1/84	Harris	ומיוט ב	u.uuu <b>uu</b> .	.∠∪,000	UU. 20,393	vv. 24, 909	00:30,817	112,00	15:18:50
Lap		Sector 1	Sector 2	Sector 3	Sector 4	v.iviax	Hour	0 01.0	,	•	•				
	FIRST LAP		Sector 2 00:30,386				15:15:16	0 01.0	,,,,,	ŕ	ŕ				



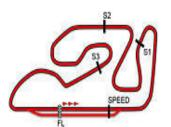






















22-23 ABRIL2023

Circuit Ricardo Tormo

## COPA DE ESPAÑA DE VELOCIDAD 2023

### **ANALYSIS / SECTORS Carrera SSP 300**

	RENDE, Cameron MOTAP RACING TEAM									
8	30	AUS	Carneron		P.Vma		T. Ideal: 01	·18 506		
Lan	Time		Sector 1	Sector 2	Sector 3	Sector 4	V.Max	.40,300 Hour		
1		T LAP	00:31,786	00:28,590	00:25,225	00:30,267	139,35	15:15:07		
-	2 01:49,915		00:31,766	00:28,475	00:25,225	00:30,379	179,50	15:16:57		
3	,.		00:25,700	00:28,229	00:23,293	00:30,089	179,30	15:18:47		
	4 01:49.752		00:26,251	00:28,771	00:24,966	00:30,069	177,05	15:20:36		
5	01:48	, -	00:25,717	00:28,197	00:25,000	00:29,752	177,03 181,01	15:22:25		
6	01:49	•	00:26,138	00:28,546	00:25,034	00:29,732	176,57	15:24:15		
7	01:49	,	00:25,895	00:28,368	00:25,337	00:30,291	170,57	15:24:15		
8	01:49	,	00:25,893	00:28,452	00:25,102	00:30,291	173,73	15:27:54		
9	01:49	•	,	00:28,420	00.23,097 00:24,928	00:29,936	,	15:29:43		
10		,	00:25,912 00:25,889	00:28,309	00:24,926	00:30,143	173,26 177,05	15:29:43		
10				00.20,303				13.31.32		
9	92 AZNAR		Joel			ON RACING		10.001		
	ESP				P.Vma		T. Ideal: 01	,		
Lap	Time		Sector 1	Sector 2	Sector 3	Sector 4	V.Max	Hour		
1		T LAP	00:32,453	00:28,356	00:25,213	00:30,282	137,87	15:15:08		
2	01:50	•	00:25,933	00:28,597	00:25,171	00:30,434	180,50	15:16:58		
3	01:49	,	00:25,838	00:28,475	00:24,877	00:30,490	178,02	15:18:48		
4	01:49	,	00:25,771	00:28,844	00:24,729	00:29,942	178,02	15:20:37		
5	01:49		00:25,654	00:28,276	00:25,025	00:30,087	177,05	15:22:26		
6	01:49	,536	00:25,861	00:28,354	00:25,115	00:30,206	180,50	15:24:15		
7	PIT		00:26,015	00:28,524	00:24,907	01:24,021	172,80	15:26:59		
	99	SANCH	EZ, Josue							
;	19	ESP			P.Vma	ax: 18	T. Ideal: 01	:53,606		
Lap	Time		Sector 1	Sector 2	Sector 3	Sector 4	V.Max	Hour		
1	FIRS	TLAP	00:34,699	00:30,041	00:25,995	00:31,955	135,85	15:15:14		
2	01:55	,071	00:27,075	00:29,550	00:26,039	00:32,407	161,19	15:17:09		
3	01:54	,332	00:27,126	00:29,587	00:25,774	00:31,845	162,00	15:19:04		
4	01:54	,143	00:27,288	00:29,229	00:25,831	00:31,795	161,19	15:20:58		
5	01:54	,783	00:27,170	00:29,468	00:25,732	00:32,413	161,19	15:22:52		
6	,		00:27,291	00:29,297	00:25,944	00:32,406	159,61	15:24:47		
7	01:54	,217	00:27,083	00:29,352	00:25,826	00:31,956	163,22	15:26:42		
8	01:54	,753	00:27,413	00:29,728	00:25,748	00:31,864	158,44	15:28:36		
9	01:54	,494	00:27,649	00:29,267	00:25,792	00:31,786	165,31	15:30:31		
10	01:53		00:27,267	00:29,241	00:25,768	00:31,570	155,40	15:32:25		





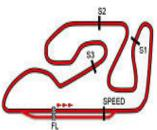






















22-23 ABRIL2023

Circuit Ricardo Tormo

# COPA DE ESPAÑA DE VELOCIDAD 2023

## Análisis por vuelta Carrera SSP 300

_		1	_								
Lap: 1			77	01:50,055	4,924	76	01:48,744	0,334	Lap: <b>9</b>		
Num	Tiempo	GAP	20	01:50,834	8,128	43	01:49,423	2,823	Num	Tiempo	GAP
44	FIRST LAP	<b>.</b>	13	01:50,961	8,637	80	01:49,902	3,305	44	01:48,944	<u> </u>
76	FIRST LAP	0,328	21	01:51,795	9,834	34	01:49,968	3,306	76	01:48,998	0,008
2	FIRST LAP	0,956	73	01:53,613	17,642	92	01:49,536	3,803	43	01:49,170	3,833
80	FIRST LAP	1,151	99	01:54,332	18,767	2	01:50,084	3,915	31	01:48,805	4,941
34	FIRST LAP	1,415	14	01:54,732	19,417	31	01:49,944	4,244	80	01:49,403	5,375
92	FIRST LAP	1,413	23	01:54,535	19,484	41	01:50,433	6,701			8,386
31	FIRST LAP	1,655	11	01:55,228	22,678	13	01:50,554	13,512	34	01:50,322	13,453
		2,045	57	01:55,138	23,183	20	01:51,024	14,516	41	01:51,392	20,566
43	FIRST LAP	•	64	01:55,888	23,335	21	01:53,681	22,268	13	01:51,664	
39 41	FIRST LAP	2,837 3,048	Lap: 4			73	01:54,177	35,368	20 21	01:50,880 01:53,199	21,454 35,721
77	FIRST LAP	3,522	Num	Tiempo	GAP	99	01:54,938	35,777	73	01:53,672	51,006
21		4,886			OAI .	14	01:54,423	36,111	73 99	,	52,891
13	FIRST LAP	4,880	76	01:48,979	0,126	23	01:54,586	36,527		01:54,494	54,131
	FIRST LAP		44	01:49,294 01:49,109		11	01:55,381	40,878	14	01:55,805	
20		5,073	2	,	1,589	57	01:56,086	42,012	23	01:54,416	54,462
23	FIRST LAP	7,741	34	01:48,903	1,740	64	01:55,774	43,348	57	01:54,457	01:01,3
73	FIRST LAP	7,816	43	01:48,884	1,898	Lap: 7	•		11	01:55,142	01:01,7
99	FIRST LAP	7,973	39	01:48,850	2,257			GAP	64	01:55,364	01:03,1
14	FIRST LAP	8,420	80	01:49,752	2,389	Num	Tiempo	GAP	Lap: 1	0	
64	FIRST LAP	9,614	92	01:49,286	2,911	44	01:48,404	0.004	Num	Tiempo	GAP
11	FIRST LAP	9,755	31	01:50,046	3,775	76	01:48,301	0,231	44	01:48,590	
57	FIRST LAP	9,757	41	01:49,874	4,443	43	01:49,142	3,561	76	01:49,290	0,708
Lap: 2			13	01:50,927	10,396	80	01:49,656	4,557	43	01:49,675	4,918
Num	Tiempo	GAP	20	01:51,721	10,681	31	01:49,682	5,522	80	01:49,094	5,879
76	01:49,240		21	01:52,658	13,324	34	01:51,346	6,248	31	01:49,532	5,883
44	01:49,574	0,006	73	01:54,801	23,275	41	01:50,609	8,906	34	01:50,621	10,417
80	01:49,915	1,498	99	01:54,143	23,742	13	01:50,660	15,768	41	01:52,214	17,077
2	01:50,281	1,669	14	01:53,855	24,104	20	01:51,337	17,449	20	01:50,411	23,275
34	01:49,925	1,772	23	01:54,899	25,215	21	01:53,071	26,935	13	01:51,327	23,303
92	01:50,135	2,154	11	01:54,711	28,221	73	01:54,552	41,516	21	01:54,233	41,364
43	01:49,741	2,218	57	01:54,563	28,578	99	01:54,217	41,590	73	01:54,191	56,607
31	01:50,287	2,374	64	01:55,300	29,467	14	01:54,152	41,859	99	01:53,846	58,147
39	01:49,394	2,663	Lap: 5			23	01:55,071	43,194	14	01:55,191	01:00,7
41	01:49,936	3,416	Num	Tiempo	GAP	11	01:56,120	48,594	23	01:55,161	01:01,0
77	01:49,956	3,910	44	01:48,724		57	01:55,700	49,308	11	01:53,947	01:07,0
20	01:50,830	6,335	76	01:49,276	0,426	64	01:55,425	50,369	57	01:54,905	01:07,6
13	01:51,352	6,717	34	01:49,284	2,174	2	PIT	54,421	64	01:56,383	01:10,9
21	01:51,762	7,080	43	01:49,188	2,236	92	PIT	58,866		,	,-
73	01:54,822	13,070	80	01:48,700	2,239	Lap: 8					
99	01:55,071	13,476	2	01:49,928	2,667	Num	Tiempo	GAP			
14	01:54,874	13,726	39	01:49,414	2,821	76	01:48,725				
23	01:55,817	13,990	92	01:49,042	3,103	44	01:49,002	0,046			
64	01:56,442	16,488	31	01:48,211	3,136	43	01:49,048	3,653			
11	01:56,304	16,491	41	01:49,511	5,104	80	01:49,361	4,962			
57	01:56,897	17,086	13	01:50,248	11,794	31	01:48,560	5,126			
Lap: 3		,,,,,	20	01:50,497	12,328	34	01:49,762	7,054			
			21	01:52,949	17,423	41	01:51,101	11,051			
Num	Tiempo	GAP	99	01:54,783	29,675	13	01:51,080	17,892			
44	01:49,035		73	01:55,602	30,027	20	01:51,071	19,564			
76	01:49,230	0,189	14	01:55,270	30,524	21	01:53,533	31,512			
2	01:49,020	1,648	23	01:54,412	30,777	73	01:53,764	46,324			
80	01:49,348	1,805	11	01:54,962	34,333	14	01:54,413	47,316			
34	01:49,274	2,005	57	01:55,034	34,762	99	01:54,753	47,387			
43	01:49,005	2,182	64	01:55,793	36,410	23	01:54,798	49,036			
39	01:48,953	2,575			55,710	11	01:55,940	55,578			
92	01:49,680	2,793	Lap: 6			57	01:55,484	55,836			
31	01:49,564	2,897	Num	Tiempo	GAP	64	01:55,393	56,806			
41	01:49,362	3,737	44	01:48,836		04	01.55,535	50,000			


























Circuit Ricardo Tormo

22-23 ABRIL2023

Carrera SSP 300

### **LISTADO DEL CUADRANTE**

	<u>V1</u>	<u>V2</u>	<u>V3</u>	<u>V4</u>	<u>V5</u>	<u>V6</u>	<u>V7</u>	<u>V8</u>	<u>V9</u>	<u>V10</u>	
44 - COVARRUBIAS, Adrian	44	76	44	76	44	44	44	76	44	44	
76 - DIAS, Gonçalo	76	44	76	44	76	76	76	44	76	76	
43 - MARTINEZ, Hodei	2	80	2	2	34	43	43	43	43	43	
80 - RENDE, Cameron	80	2	80	34	43	80	80	80	31	80	
31 - FERNANDEZ, Roberto	34	34	34	43	80	34	31	31	80	31	
34 - GARCIA, Erik	92	92	43	39	2	92	34	34	34	34	
41 - COBOS, Oliver	31	43	39	80	39	2	41	41	41	41	
20 - MOHEDANO, Lucas	43	31	92	92	92	31	13	13	13	20	
13 - CEBRIAN, Jeronimo	39	39	31	31	31	41	20	20	20	13	
21 - BLAZQUEZ, Roberto	41	41	41	41	41	13	21	21	21	21	
73 - VAZQUEZ, Yeray	77	77	77	13	13	20	73	73	73	73	
99 - SANCHEZ, Josue	21	20	20	20	20	21	99	14	99	99	
14 - DE LA IGLESIA , Sergio	13	13	13	21	21	73	14	99	14	14	
23 - MONTERO, Ruben	20	21	21	73	99	99	23	23	23	23	
11 - SARRIAS, Kylian	23	73	73	99	73	14	11	11	57	11	
57 - NAVARRETE, Raul	73	99	99	14	14	23	57	57	11	57	
64 - MARCO, Nabil	99	14	14	23	23	11	64	64	64	64	
- NO CLASIFICADOS	14	23	23	11	11	57	2P				
2 - RIVERA, Natalia	64	64	11	57	57	64	92P				
92 - AZNAR, Joel	11	11	57	64	64						
39 - RISUEÑO, Juan Francisco	57	57	64								
77 - GOMEZ, Mauro											

Presidente del Jurado

Director de Carrera

Cronometrador

Pág. 1











